

#### K.L.E.SOCIETY'S

# S.V.S. BELLUBBI ARTS & COMMERCE COLLEGE SAUNDATTI - 591126 DISTRICT: BELAGAVI STATE: KARNATAKA

3<sup>rd</sup> Cycle Re-Accredited at the B++ Level by NAAC

Phone: 08330-222311, 222511 E-mail: klesvsbellubbicollege@gmail.com

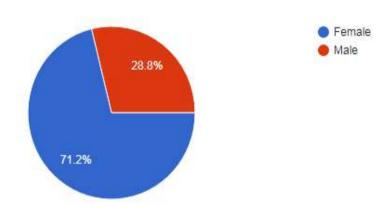
Fax: 08330-223716 Website: www.klesvsbcs.edu.in

Student's satisfactory survey was conducted for the academic year 2020-21. Out of total strength of 342 students, 260 students had participated and this data was used for analysis of Students satisfaction survey.

#### Composition of Selected students is as under

SL.No	Programme Name	No. of Students
01	B.A	127
02	B.Com	133
	Total	260





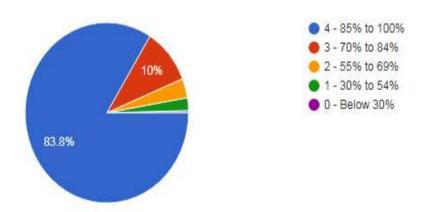
Analysis was made for every question till question number 20. Excluding question number 21 regarding students' suggestion. The study adopted 4 to 0 range to find out the satisfaction level, in the below table, 3.6 is the satisfaction level of the college which shows that the Majority of the students were satisfied about our college facilities.

Particulars		ident	s Res	spon	se		We	ightec	l Res	pon	Sum of		
						Total (N)						Weight AGE	Score (Erw/n)
Level of Satisfaction		3	2	1	0	(11)	4	3	2	1	0	(Erw)	
1. How much of the syllabus was covered													
in the class?		26	9	6	1	260	872	78	18	6	0	974	3.75
2. How well did the teachers prepare for the													
classes?		54	7	6	1	260	768	162	14	6	0	950	3.65
3. How well were the teachers able to													
communicate?		50	20	7	2	260	724	150	40	7	0	921	3.54
4. The teachers approach to teaching can best be													
described as .		69	11	6	2	260	688	207	22	6	0	923	3.55
5. Fairness of the internal evaluation process by													
the teachers.		52	7	2	2	260	788	156	14	2	0	960	3.69
6. Was your performance in assignments													
discussed with you?		51	4	6	1	260	792	153	8	6	0	959	3.69
7. The institute takes active interest in													
promoting internship, student exchange, field		<b>.</b> .	<b>.</b> .	_	_		0 -0		•	_			
visit opportunities for students.	217	24	14	3	2	260	868	72	28	3	0	971	3.73
8. The teaching and mentoring process in your													
institution facilitates you in cognitive, social and	171		_	_	_	2.00	CO 4	22.5	4.4		_	020	2.55
emotional growth.	171	75	7	5	2	260	684	225	14	5	0	928	3.57
9. The institution provides multiple	165	00	1.1		_	260	660	240	22	_		024	2.55
opportunities to learn and grow.		80	11	2	2	260	660	240	22	2	0	924	3.55
10. Teachers inform you about you expected													
competencies, course outcomes and programme		<i>5</i> 1	_	7	1	260	704	150	10	7		054	2.67
outcomes.		51	5	7	1	260	784	153	10	7	0	954	3.67
11. Your mentor does a necessary follow-up	205	44	9	1	1	260	820	132	18	1	0	971	2 72
with an assigned task to you.	203	44	9	1	1	200	820	132	18	1	U	9/1	3.73
12. The teachers illustrate the concepts through		46	4	7	1	260	808	138	8	7	0	961	3.70
examples and applications.	202	40	4	/	1	200	808	136	0	/	U	901	3.70
13. The teachers identify your strengths and													
encourage you with providing right level of		46	7	2	1	260	816	138	14	2	0	970	3.73
challenges.		40	/		1	200	810	136	14		U	970	3.73
14. Teachers are able to identify your		44	8	8	2	260	792	132	16	8	0	948	3.65
weaknesses and help you to overcome them.		44	0	0		200	192	132	10	0	U	240	3.03
15. The institution makes effort to engage students in the monitoring, review and													
continuous quality improvement of the teaching													
learning process.	187	60	11	1	1	260	748	180	22	1	0	951	3.66
16. The institution /teachers use student centric	107	- 00	11	1	1	200	7-10	100	22	1		751	3.00
methods. Such as experiential learning,													
participative learning and problem solving													
methodologies for enhancing learning													
experiences.		62	9	5	1	260	732	186	18	5	0	941	3.62
17. Teachers encourage you to participate in	183		<u> </u>						1 2	۲	Ť	7.11	2.02
extracurricular activities.		40	7	4	1	260	832	120	14	4	0	970	3.73
18. Efforts are made by the institute/teachers to		Ť											
inculcate soft skills, life skills and employability													
skills to make you ready for the world of work.		55	4	8	2	260	764	165	8	8	0	945	3.63
19. What percentage of teachers use ICT tool								_					
such as LCD projector, Multimedia, etc. While													
teaching?		71	11	6	2	260	680	213	22	6	0	921	3.54
20. The overall quality of teaching - learning	170												
process in your institute is very good.	193	55	3	8	1	260	772	165	6	8	0	951	3.66
			al Re				1	<u> </u>					
		101	ai Ke	suit									3.65

#### Students Satisfaction Survey

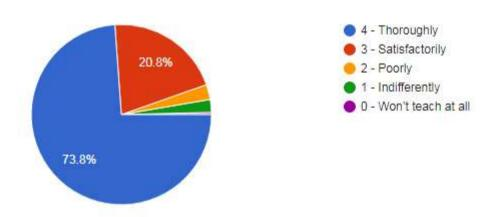
1. How much of the syllabus was covered in the class?

260 responses

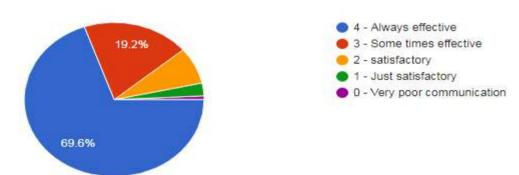


2. How well did the teachers prepare for the classes?

260 responses

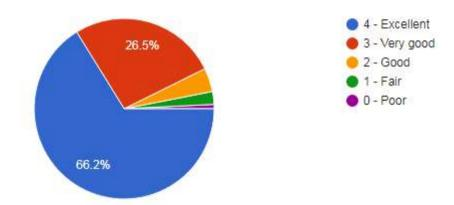


3. How well were the teachers able to communicate?
260 responses



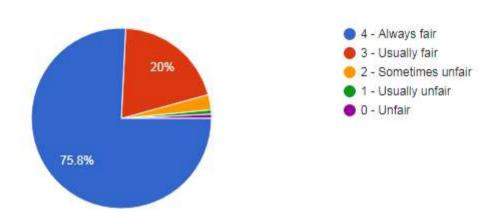
## 4. The teachers approach to teaching can best be described as .

260 responses

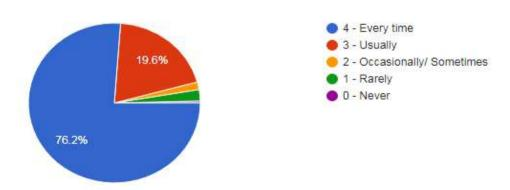


### 5. Fairness of the internal evaluation process by the teachers.

260 responses

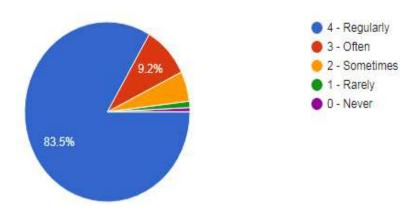


## Was your performance in assignments discussed with you? responses



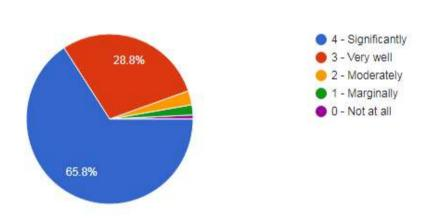
7. The institute takes active interest in promoting internship, student exchange, field visit opportunities for students.

260 responses

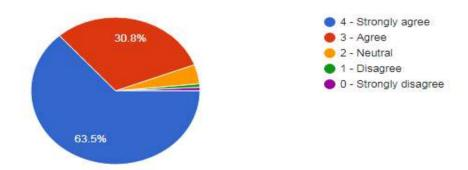


8. The teaching and mentoring process in your institution facilitates you in cognitive, social and emotional growth.

260 responses

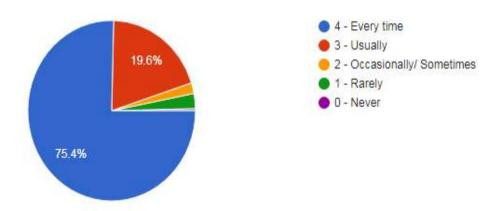


The institution provides multiple opportunities to learn and grow.
 responses



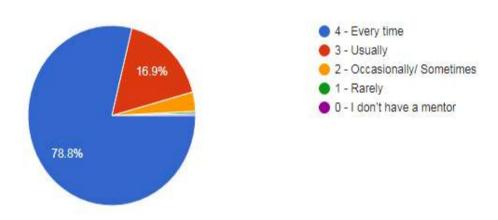
10. Teachers inform you about you expected competencies, course outcomes and programme outcomes.

260 responses



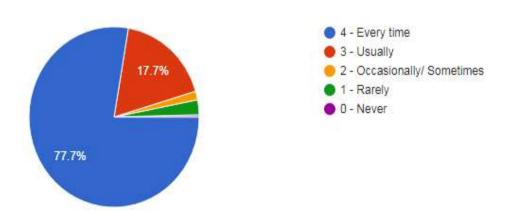
11. Your mentor does a necessary follow-up with an assigned task to you.

260 responses



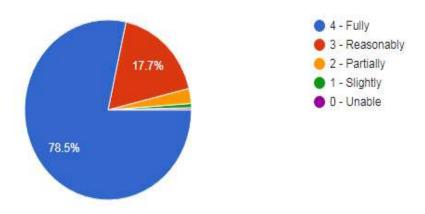
12. The teachers illustrate the concepts through examples and applications.

260 responses

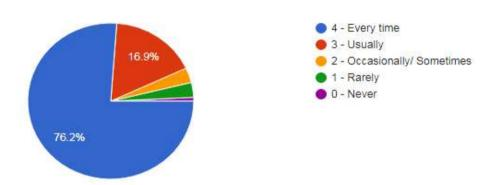


13. The teachers identify your strengths and encourage you with providing right level of challenges.

260 responses

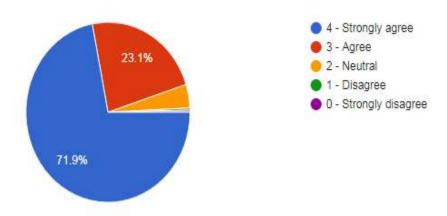


14. Teachers are able to identify your weaknesses and help you to overcome them.
260 responses



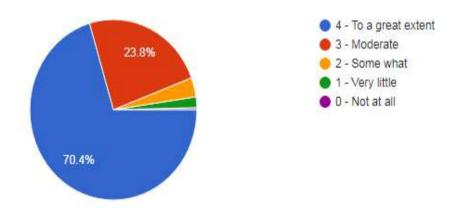
15. The institution makes effort to engage students in the monitoring, review and continuous quality improvement of the teaching learning process.

260 responses



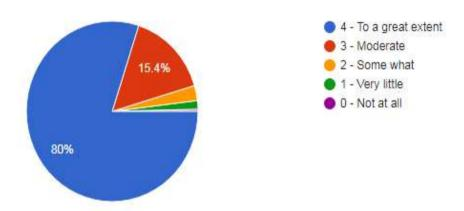
16. The institution /teachers use student centric methods. Such as experiential learning, participative learning and problem solving methodologies for enhancing learning experiences.

260 responses



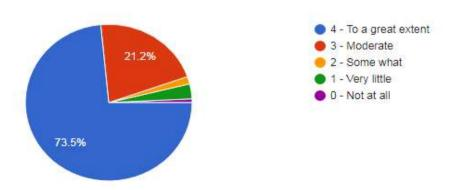
17. Teachers encourage you to participate in extracurricular activities.

260 responses



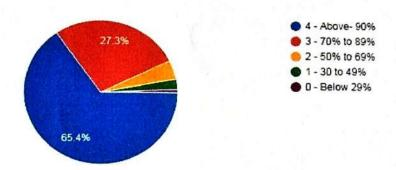
18. Efforts are made by the institute/teachers to inculcate soft skills, life skills and employability skills to make you ready for the world of work.

260 responses



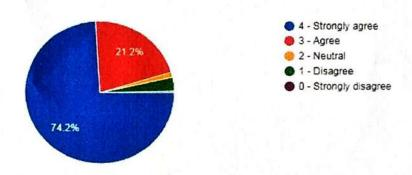
19. What percentage of teachers use ICT tool such as LCD projector, Multimedia, etc. While teaching?

260 responses



20. The overall quality of teaching - learning process in your institute is very good.

260 responses



21. Any Suggestions.

198 responses

No

Good

Nothing

Good college

Very good

Fully satisfied

Good

Our college very good

I satisfied

Mulwhorne

IQAC

K.L.E. Society's S.V.S. Bellubbi Arts & Commerce College, Seundatti



PRINCIPAL

N.L.E. Society's S.V.S. Bellubbi

Arts & Com College, Saundatti